



GREEN MOUNTAIN VENEER **2021** STONE CATALOG

Natural Thin Stone Veneer • Full Bed Building Stone • Manufactured Veneer Stone • Bricks and Blocks



Table of Contents

Natural Stone Veneer

Style Guide	3
Laticrete	4
Ashlar	6
Squares & Rectangles	8
Mosaic	10
Ledge	12

Manufactured Stone Veneer

Contempo	14
Granada	15
Vivace	16
Legato	17
Finesse	18

Bricks & Blocks

Crossroads Bricks	20
Select Series Bricks	21
Hoosier Bricks	21
Architectural Bricks	22
Profile Series Blocks	23

NATURAL STONE STYLE GUIDE

ASHLAR

This stone provides a linear look with long, fairly rectangular shapes. It exhibits the face of the stone, revealing striations that can be very colorful.



SQUARES & RECTANGLES

These natural seam faced pieces are guillotined and formed into rough squares and rectangles.



MOSAIC

Irregular shaped quarry material exhibiting the seam face and/or the natural face of the stone. No shape is the same size or cut, making each stone and project unique.



LEDGE

This roughly rectangular shaped cut has a linear appearance with a shallow, slightly varied height. Both the seam and the split faces can be seen with the split face dominating the stone blend.

LATICRETE



MVIS Air & Water Barrier

\$105/one gallon \$425/five gallons



MVIS VENEER MORTAR

VIS POINTING MORTAR

GRIT GRIS MVIS Hi-Bond Veneer Mortar

\$59/50lb bag

MVIS Veneer Mortar

\$49/40lb bag

MVIS Pointing Mortar

\$32/50lb bag















American Granite, Ledge

and Squares & Rectangles

Natural Stone Veneer

Natural stone varies in color, veining and pattern. Photos are meant to be representational, actual stone received will vary. All product photos feature field-trimmed stones. Depending on your desired look, more or less trimming may be needed.





Vermont Ash Gray Mica, Ashlar and Ledge blend











Allegheny Thin Flats \$14.05/square foot Thin Corners \$22.05/linear foot

Sawn Back Thin Veneer Specifications Thickness: 3/4" to 1 1/2" Height: 4"+/- to 12"+/-Corners: 3" return minimum

Length: 6"+/- to 20"+/-Weight: up to 15 lbs per square

Full Bed Building Stone Specifications Thickness: 3" to 6"

Thickness: 3" to 6" Height: 4"+/- to 12"+/-Length: 6"+/- to 20"+/-Coverage: 35-40 square feet per ton





Copper Mountain Thin Flats \$13.65/square foot Thin Corners \$22.05/linear foot



Vermont Ash Gray Mica Thin Flats \$13.20/square foot Thin Corners \$20.85/linear foot



American Granite Thin Flats \$20.20/square foot Thin Corners \$23.75/linear foot Full Bed \$675/ton



South Bay Quartzite Thin Flats \$16.10/square foot Thin Corners \$19.65/linear foot Full Bed \$535/ton



Neva Thin Flats \$14.05/square foot Thin Corners \$22.05/linear foot



Vermont Verde Mica Thin Flats \$13.20/square foot Thin Corners \$20.85/linear foot



Corinthian Granite Thin Flats \$16.10/square foot Thin Corners \$19.65/linear foot Full Bed \$535/ton



Ticonderoga Granite Thin Flats \$16.10/square foot Thin Corners \$19.65/linear foot Full Bed \$545/ton



Tuscan Blend Thin Flats \$14.05/square foot Thin Corners \$22.05/linear foot



Vermont Weathered Mica Thin Flats \$13.20/square foot Thin Corners \$20.85/linear foot



Saratoga Granite Thin Flats \$16.10/square foot Thin Corners \$19.65/linear foot Full Bed \$535/ton



Wood Creek Granite Thin Flats \$16.10/square foot Thin Corners \$19.65/linear foot Full Bed \$545/ton

ASHLAR

ASHLAR

ASHLAR











Allegheny Thin Flats \$13.50/square foot Thin Corners \$20.85/linear foot

Sawn Back Thin Veneer Specifications

Thickness: 3/4" to 1 1/2" Facing Area: 1/4 sqft+/- to 1 1/4sqft+/-Corners: 3" return minimum Weight: up to 15 lbs per square foot

Full Bed Building Stone Veneer Specifications

Thickness: 3" to 6" Facing Area: 1/4 sqft+/- to 3 sqft+/-Coverage: 35-40 square feet per ton





Copper Mountain Thin Flats \$13.50/square foot Thin Corners \$20.85/linear foot



Vermont Ash Gray Mica Thin Flats \$12.90/square foot Thin Corners \$19.70/linear foot



Neva Thin Flats \$13.50/square foot Thin Corners \$20.85/linear foot



Vermont Verde Mica Thin Flats \$12.90/square foot Thin Corners \$19.70/linear foot



American Granite Thin Flats \$20.20/square foot Thin Corners \$23.75/linear foot Full Bed \$675/ton



South Bay Quartzite Thin Flats \$16.10/square foot Thin Corners \$19.65/linear foot Full Bed \$535/ton



Corinthian Granite Thin Flats \$16.10/square foot Thin Corners \$19.65/linear foot Full Bed \$535/ton



Ticonderoga Granite Flats \$16.10/square foot Corners \$19.65/linear foot Full Bed \$555



Tuscan Blend Thin Flats \$13.20/square foot Thin Corners \$20.85/linear foot



Vermont Weathered Mica Thin Flats \$12.60/square foot Thin Corners \$19.70/linear foot




Saratoga Granite Thin Flats \$16.10/square foot Thin Corners \$19.65/linear foot Full Bed \$535/ton



Wood Creek Granite Thin Flats \$16.10/square foot Thin Corners \$19.65v/linear foot Full Bed \$555/ton







Sawn Back Thin **Veneer Specifications**

Thickness: 3/4" to 1 1/2" Facing Area: 1/4 sqft+/- to 1 1/4 sqft+/-Corners: 3" return minimum

Full Bed Building Stone Veneer Specifications Thickness: 3" to 6" Facing Area: 1/4 sqft+/- to 3 saft+/-



Native Fieldstone Thin Flats \$12.90/square foot Thin Corners \$20.85/linear foot



Copper Mountain Thin Flats \$12.90/square foot Thin Corners \$19.70/linear foot





American Granite Thin Flats \$20.20/square foot Thin Corners \$23.75/linear foot Full Bed \$510/ton



South Bay Quartzite Thin Flats \$16.10/square foot Thin Corners \$19.65/linear foot Full Bed \$450/ton



Vermont Ash Gray Mica Thin Flats \$12.00/square foot Thin Corners \$18.50/linear foot



Corinthian Granite Thin Flats \$16.10/square foot Thin Corners \$19.65/linear foot Full Bed \$450/ton



Ticonderoga Granite Thin Flats \$16.10/square foot Thin Corners \$19.65/linear foot Full Bed \$485/ton




Vermont Weathered Mica Thin Flats \$12.00/square foot Thin Corners \$18.50/linear foot



Saratoga Granite Thin Flats \$16.10/square foot Thin Corners \$19.65/linear foot Full Bed \$475/ton



Wood Creek Granite Thin Flats \$16.10/square foot Thin Corners \$19.65/linear foot Full Bed \$450/ton





American Granite Thin Flats \$20.20/square foot Thin Corners \$23.75/linear foot Full Bed \$700/ton



Corinthian Granite Thin Flats \$16.10/square foot Thin Corners \$19.65/linear foot Full Bed \$535/ton



Saratoga Granite Thin Flats \$16.10/square foot Thin Corners \$19.65/linear foot Full Bed \$535/ton



South Bay Quartzite Thin Flats \$16.10/square foot Thin Corners \$19.65/linear foot Full Bed \$535/ton



Ticonderoga Granite Thin Flats \$16.10/square foot Thin Corners \$19.65/linear foot Full Bed \$595/ton





Wood Creek Granite Thin Flats \$16.10/square foot Thin Corners \$19.65/linear foot Full Bed \$595/ton

Sawn Back Thin Veneer Specifications

Thickness: 3/4" to 1 1/2" Height: 1"+/- to 5"+/-Length: 6"+/- to 12"+/-Corners: 3" return minimum Weight: up to 15 lbs per square

Full Bed Building Stone Specifications

Thickness: 3" to 6" Height: 3"+/- to 6"+/-Length: 8"+/- to 12"+/-Coverage: 35 - 40 square feet per DGE LEDGE

JGE

JG

13

MANUFACTURED STONE VENEER

Contempo Combo \$8.03/sqft

78 square feet per pallet 2,939 lbs per pallet 198 pieces per pallet Includes eleven sizes Depth: 3 1/2" Heights: 2 1/4", 4 7/8" Lengths: 9 1/2", 11 3/8", 13 3/8", 15 3/8", 17 3/8", 19 1/4", 21 1/4", 23 1/4"

Contempo Large Combo \$8.32/sqft 77.5 square feet per pallet 3,126 lbs per pallet 72 pieces per pallet Includes five sizes Depth: 3 1/2" Heights: 7 1/2" Lengths: 15 3/8", 17 3/8", 19 1/4", 21 1/4", 23 1/4"



With smooth, clean lines and textures this chic linear style provides elegance for today's modern design trends. It easily combines with Granada and Finesse for fresh sophistication.



Dover



Olive



Sandbar



Nickel




Onyx



Shadow



14



The marbled colors and refined texture make this a versatile element that brings sophistication and elegance to any design style.

Granada Combo \$7.98/sqft 78 square feet per pallet 2,939 lbs per pallet 198 pieces per pallet Includes eleven sizes Depth: 3 1/2" Heights: 2 1/4", 4 7/8" Lengths: 9 1/2", 11 3/8", 13 3/8", 15 3/8", 17 3/8", 19 1/4", 21 1/4", 23 1/4"

Granada Large Combo \$8.27/sqft 77.5 square feet per pallet 3,126 lbs per pallet 72 pieces per pallet Includes five sizes Depth: 3 1/2" Heights: 7 1/2" Lengths: 15 3/8", 17 3/8", 19 1/4", 21 1/4", 23 1/4"



Ashland




Escarpment



Midnight



Sunrise



MANUFACTURED STONE VENEER


Vivace Combo Bundle \$7.88/sqft 76 square feet per pallet, 2,965 lbs per pallet Depth x Height x Lengths (includes fourteen sizes) 3 1/2" x 4" x 7", 8 1/2", 10", 11 1/2", 13", 14 1/2", 16" 3 1/2" x 7" x 7", 8 1/2", 10", 11 1/2", 13", 14 1/2", 16"

Vivace Large Combo Bundle \$8.08/sqft 68 square feet per pallet, 2,778 lbs per pallet Depth x Height x Lengths (includes six sizes) 3 1/2" x 11 1/2" x 13", 14 1/2", 16", 17 1/2", 19", 20 1/2"

Vivace Linear Combo Bundle \$7.73/sqft 65 square feet per pallet, 2,613 lbs per pallet Depth x Height x Lengths (includes seven sizes) 3 1/2" x 4" x 7", 8 1/2", 10", 11 1/2", 13", 14 1/2", 16"



With rich, bold colors and a chiseled stone look, this concrete stone blends quality, strength and durability with beauty and aesthetic appeal.





VIVACE



Legato Concrete Brick \$7.58/sqft 82 square feet per pallet 3,040 lbs per pallet 320 pieces per pallet Premier Plus Size: 3 1/2"d x 3 1/8"h x 10 1/8"l

This subtly textured concrete stone is designed to compliment the Vivace series. With a look of hand chiseled stone, the Legato is manufactured in a premier plus size and is easy to install.



Khaki



Midnight



Pewter



Sepia



LEGATO

LEGATO

MANUFACTURED STONE VENEER

These multifunctional design elements can be used as a feature, surround, or decorative accent on load bearing walls and at-grade applications. With a vast selection of colors and finishes available Finesse will provide the ideal finishing touches to your design. The sizes course out perfectly with Contempo, Granada, Legato and premier plus brick sizes.



18



Depth 90mm (3 1/2")

60 pieces per pallet

2820 lbs per pallet

Finesse Premier Plus

Depth 90mm (3 1/2")

Height 79mm (3 1/8")

320 pieces per pallet

3040 lbs per pallet

Length 257mm (10 1/8")



Finesse 90x290 Stone Depth 90mm (3 1/2") Height 90mm (3 1/2") Length 290mm (11 3/8") 240 pieces per pallet 2952 lbs per pallet Classic Standard: \$4.56 ea Classic Finished: \$6.30 ea Premium Standard: \$5.35 ea Premium Finished: \$7,10 ea



Finesse 168x590 Stone Finesse 190x590 Stone Depth 90mm (3 1/2") Height 168mm (6 5/8") Height 190mm (7 1/2") Length 590mm (23 1/4") Length 590mm (23 1/4") 60 pieces per pallet 3180 lbs per pallet Classic Standard: \$18.99 ea Classic Standard: \$21.13 ea Classic Finished: \$22.65 ea Classic Finished: \$24.78 ea Premium Standard: \$22.24 ea Premium Standard: \$24.49 ea Premium Finished: \$25.09 ea Premium Finished: \$27.30 ea



Finesse 90x390 Stone

Depth 90mm (3 1/2")

Height 90mm (3 1/2")

180 pieces per pallet

3060 lbs per pallet

Length 290mm (15 3/8")

Classic Standard: \$6.76 ea

Classic Finished: \$8.49 ea

Premium Standard: \$8.80 ea

Premium Finished: \$10.53 ea

Finesse 257x590 Stone Depth 90mm (3 1/2") Height 257mm (10 1/8") Length 590mm (23 1/4") 40 pieces per pallet 2880 lbs per pallet Classic Standard: \$29.34 ea Classic Finished: \$30.37 ea Premium Standard: \$32.70 ea Premium Finished: \$33.71 ea



Depth 90mm (3 1/2") Height 190mm (7 1/2") Length 390mm (15 3/8") 90 pieces per pallet 3150 lbs per pallet Classic Standard: \$11.32 ea Classic Finished: \$12.77 ea Premium Standard: \$13.13 ea Premium Finished: \$15.27 ea



Finesse 90x590 Stone Depth 90mm (3 1/2") Height 90mm (3 1/2") Length 590mm (23 1/4") 120 pieces per pallet 3000 lbs per pallet Classic Standard: \$12.31 ea Classic Finished: \$13.86 ea Premium Standard: \$14.09 ea Premium Finished: \$16.70 ea



Finesse 290x590 Stone Depth 90mm (3 1/2") Height 290mm (11 3/8") Length 590mm (23 1/4") 36 pieces per pallet 2898 lbs per pallet Classic Standard: \$31.29 ea Classic Finished: \$34.28 ea Premium Standard: \$34.96 ea Premium Finished: \$37.93 ea



Finesse Keystone Depth 100mm (4") Height 346mm (13 5/8") Length 240mm (9 1/2") 60 pieces per pallet 2115 lbs per pallet Classic Standard: \$17.39 ea Classic Finished: \$24.43 ea Premium Standard: \$19.21 ea Premium Finished: \$28.18 ea



Finesse Window Sill Depth 150mm (5 7/8") Height 80mm (3 1/8") Length 813mm (32") 48 pieces per pallet 2400 lbs per pallet *White Standard: \$14.69 ea *White Quartz: \$19.60 ea Classic Standard: \$16.46 ea Classic Quartz: \$21.69 ea Premium Standard: \$18.28 ea Premium Quartz: \$21.98 ea



Finesse Accent Sill

Depth 168mm (6 5/8") Height 125mm (5") Length 914mm (36") 30 pieces per pallet 2940 lbs per pallet Classic Standard: \$42.46 ea Classic Finished: \$47.12 ea Premium Standard: \$50.54 ea Premium Finished: \$54.65 ea

Finesse 590 Sill with Drip Edge

Depth 190mm (7 1/2") Height 90mm (3 1/2") Length 590mm (23 1/4") 60 pieces per pallet 3180 lbs per pallet Classic Standard: \$23.76 ea Classic Finished: \$32.51 ea Premium Standard: \$27.20 ea Premium Finished: \$36.25 ea



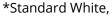
Finesse Corner Stone

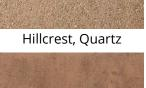
Depth 90mm (3 1/2") Height 190mm (7 1/2") Return Corner Length 190mm (7 1/2") Face Length 390mm (15 5/8") 72 pieces per pallet 2952 lbs per pallet Classic Standard: \$17.34 ea Classic Finished: \$19.09 ea Premium Standard: \$19.83 ea Premium Finished: \$21.58 ea



*Standard White,







Hillcrest, Standard



Hillcrest, Suave



Silhouette, Quartz



Silhouette, Standard







Almond, Quartz


Almond, Standard

Wheatfield, Quartz



Wheatfield, Suave





Polar White, Standard



Ebony, Quartz





Ebony, Suave



Classic Colors: Almond, Basil, Canvas Beige, Hillcrest, Mineral Gray, Polar White, Redwood, Silhouette, Wheatfield *Standard White: only available as a window sill Premium Colors: Ebony and Iceland White





 \bigcirc

CLAY BRICKS

Crossroads Series Clay Brick					
Size	Imperial Modular Queen		Premier Plus		
Cost per brick	\$0.81	\$0.79	\$1.42		
Cost per Cube	\$466.56	\$486.64	\$443.04		
Length	7 5/8″	7 5/8"	10 1/8"		
Height	2 1/4″	2 3/4"	3 1/8"		
Depth	3 5/8"	2 3/4"	3 1/2"		
Bricks per cube	576	616	312		
Bricks per sq ft	6.8	5.7	3.9		
Weight per cube	2,189 lbs	2,279 lbs	2,132 lbs		
Weight per brick	3.8 lbs	3.7 lbs	6.8 lbs		




This clay brick is produced in America and made from warm red clay unique to Indiana. This series offers a rugged tumbled appearance in a variety of rich tones.



Benton Sizes: Modular, Queen, & Premier Plus




Brownstone Sizes: Modular & Queen



Marshall Sizes: Modular & Queen



Newton Sizes: Modular



Crawford Sizes: Modular, Queen, & Premier Plus




Gibson Sizes: Modular & Queen



Monroe Sizes: Modular & Queen



Putnam Sizes: Modular & Queen



Jasper Sizes: Modular, Queen, & Premier Plus



Graystone Sizes: Modular & Queen



Morgan Sizes: Queen & Premier Plus



Sullivan Sizes: Modular & Premier Plus



Ripley Sizes: Modular, Queen, & Premier Plus



Jefferson Sizes: Modular & Queen





The color palette of this series has been developed to meet the needs of all design styles from traditional to contemporary. This popular brick features a velour texture with clean, straight edges.

Select Series Clay Brick			
Size	Imperial Modular		
Cost per brick	\$0.81		
Cost per Cube	\$466.56		
Length	7 5/8″		
Height	2 1/4"		
Depth	2 3/4"		
Bricks per cube	576		
Bricks per sq ft	6.8		
Weight per cube	2,189 lbs		




Amber



Rose



Silver



Sundown






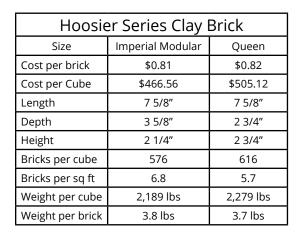
Manufactured in Indiana with native clay, this series features three unique, rich color blends that will create a warm but strong statement on any structure.



Harrison









CLAY BRICKS

Architectural Series Clay Brick				
Imperial Modular				
7 5/8"	10 1/8"	11 5/8"		
2 1/4"	3 1/8"	3 5/8"		
2 3/4"	3 1/2"	3 5/8"		
576	312	270		
6.8	3.9	3.0		
2,189 lbs	2,132 lbs	2,457		
3.8 lbs	6.8 lbs	9.1 lbs		
	Imperial Modular 7 5/8" 2 1/4" 2 3/4" 576 6.8 2,189 lbs	Imperial Modular Premier Plus 7 5/8" 10 1/8" 2 1/4" 3 1/8" 2 3/4" 3 1/2" 576 312 6.8 3.9 2,189 lbs 2,132 lbs		





Colony Blend Modular \$1.01



Dark Brown Smooth Modular \$0.94 Utility \$2.40



Dark Brown Velour Modular \$0.92 Utility \$2.28

Brown Smooth Modular \$0.88 Utility \$2.27



Brown Velour Modular \$0.86 Utility \$2.16 Premier Plus \$1.65



Executive Blend Modular \$1.17



Salmon Smooth Modular \$0.92 Utility \$2.36



Salmon Velour Modular \$0.90 Utility \$2.24

		100
		i.
-		

Buff Smooth Modular \$0.97 Utility \$2.47



Buff Velour

Modular \$0.95 Utility \$2.36 Premier Plus \$1.66



Harvest Blend Modular \$1.14



Red Smooth Cross Flashed Blend Modular \$0.84



Red Velour Cross Flashed Blend Modular \$0.82



Gray Smooth Modular \$1.00 Utility \$2.58



Gray Velour Modular \$0.98 Utility \$2.46 Premier Plus \$1.76 The wide range of colors, textures and sizes make this series ideal for a variety of building projects. This series pairs well with Vivace and Finesse to create an attractive mixed-medium design.



Wheatland Smooth Modular \$0.92 Utility \$2.36



Wheatland Velour Modular \$0.90/brick Utility \$2.24/brick



Modular \$0.84 Utility \$2.23



Red VelourModular\$0.82Utility\$2.11Premier Plus\$1.50



Graphite Modular \$1.01 Utility \$2.40



Slate Modular \$1.01 Utility \$2.40



ARCHITECTURAL SERIES

ARCHITECTRUAL SERIES

CONCRETE BLOCKS



Ideal for commercial applications, this series is available in a variety of sizes. The wide range of colors and finishes allow this series to compliment any design style and color palette.

Classic Colors: Charcoal, Peel	Beige, Peel Brown,	Peel Gold, Peel Gray, Peel
Silver		

Silver					
PROFILE SERIES BLOCK		Classic Colors Premium Color		n Colors	
Depth x Height x Length		Standard Finish	Quartz or Suave Finish	Standard Finish	Quartz or Suave Finish
90 x 90 x 290 mm (3 1/2" x 3 1/2" x 11 3/8")	10	\$3.58/ea	\$5.11/ea	\$4.26/ea	\$5.78/ea
90 x 90 x 390 mm (3 1/2" x 3 1/2" x 15 3/8")	12	\$4.96/ea	\$6.63/ea	\$5.75/ea	\$7.42/ea
90 x 190 x 390 mm (3 1/2" x 7 1/2" x 15 3/8")	27	\$9.47/ea	\$11.23/ea	\$10.88/ea	\$12.61/ea
90 x 90 x 590 mm (3 1/2" x 3 1/2" x 23 1/4")	18	\$10.91/ea	\$12.67/ea	\$12.79/ea	\$14.56/ea
90 x 190 x 590 mm (3 1/2" x 7 1/2" x 23 1/4")	37	\$14.24/ea	\$16.00/ea	\$16.75/ea	\$18.52/ea
140 x 90 x 390 mm (5 1/2" x 3 1/2" x 15 3/8")	13.5	\$8.18/ea	\$9.96/ea	\$10.07/ea	\$11.83/ea
140 x 190 x 390 mm (5 1/2" x 7 1/2" x 15 3/8")	31	\$11.28/ea	\$13.05/ea	\$13.80/ea	\$15.58/ea
190 x 90 x 390 mm (7 1/2" x 3 1/2" x 15 3/8")	19	\$10.78/ea	\$12.54/ea	\$12.66/ea	\$14.43/ea
190 x 190 x 390 mm (7 1/2" x 7 1/2" x 15 3/8")	39	\$14.29/ea	\$16.03/ea	\$16.78/ea	\$18.55/ea
240 x 90 x 390 mm (9 1/2" x 3 1/2" x 15 3/8")	22	\$12.16/ea	\$13.95/ea	\$14.05/ea	\$15.82/ea
240 x 190 x 390 mm (9 1/2" x 7 1/2" x 15 3/8")	45	\$15.95/ea	\$17.72/ea	\$18.47/ea	\$20.21/ea
290 x 90 x 390 mm (11 3/8" x 3 1/2" x 15 3/8")	28	\$13.56/ea	\$15.31/ea	\$15.45/ea	\$17.20/ea
290 x 190 x 390 mm (11 3/8" x 7 1/2" x 15 3/8")	57	\$18.28/ea	\$20.05/ea	\$20.80/ea	\$22.54/ea
90 x 190 x 190 x 390 mm Corner (3 1/2" x 7 1/2" x 7 1/2" x 15 3/8")	34	\$18.22/ea	\$19.96/ea	\$20.54/ea	\$22.27/ea



The Profile Series is a custom order product, minimum orders required, set-up charges may apply.





40 South 116 Road Bristol, VT 05443 (802) 377-3039

greenmountainveneer.com info@greenmountainveneer.com